VIEWING VENDOR INVOICES (VVI) USER MANUAL



Volvo Group

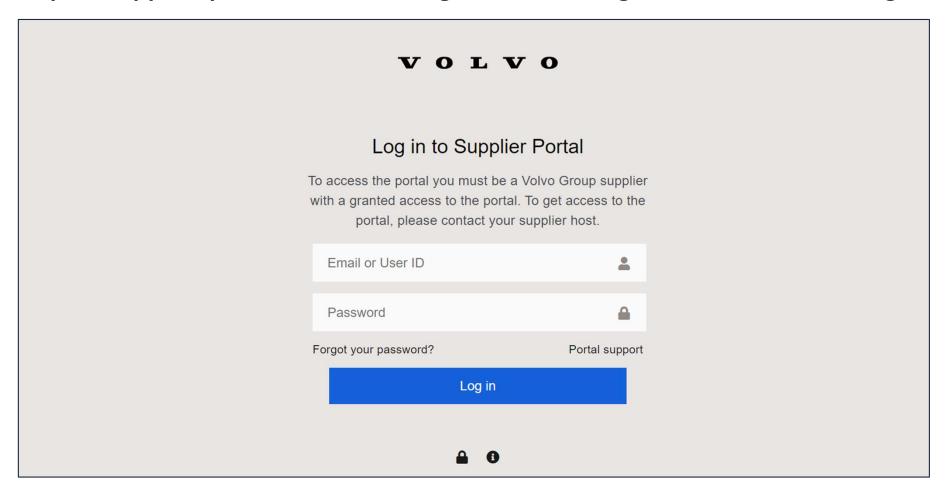
<u>Viewing Vendor Invoices</u>

Suppliers will be empowered to view the status of the invoices through VVI which is self driven tool. This tools helps to know the payment status of the invoices, remittance information and debit note copies which can be downloaded without any dependency.

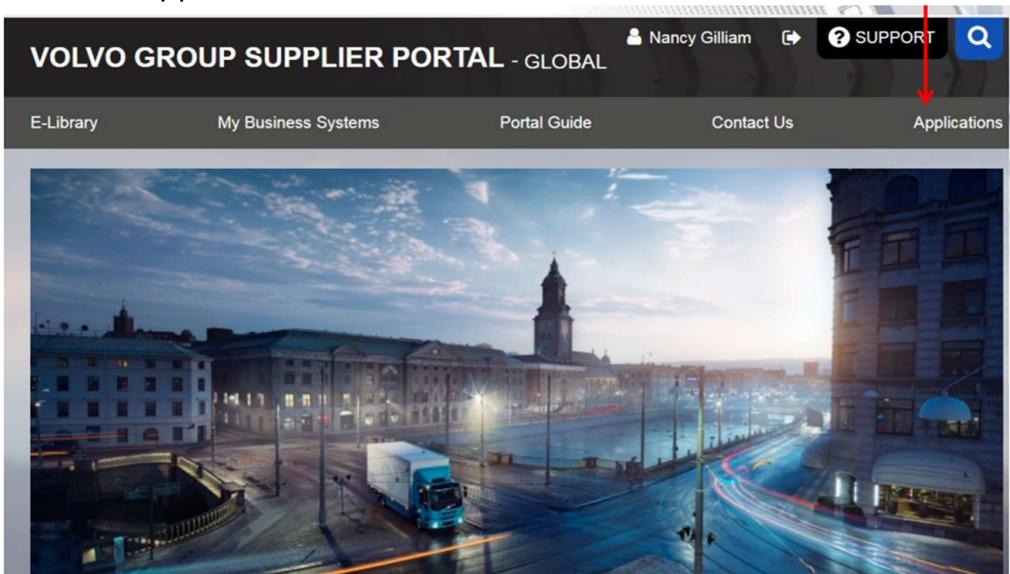
In case if supplier need to reach out to Volvo Accounting team for more queries, they can raise an incident through this application.

Log in to Supplier Portal

https://supplier-portal.volvo.com/login/?id=10&lang=en&market=SE&#/login

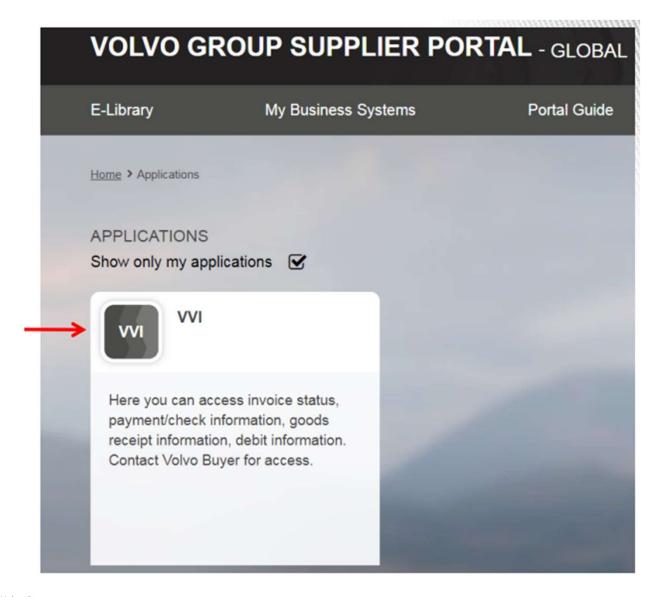


Click on "Applications" tab

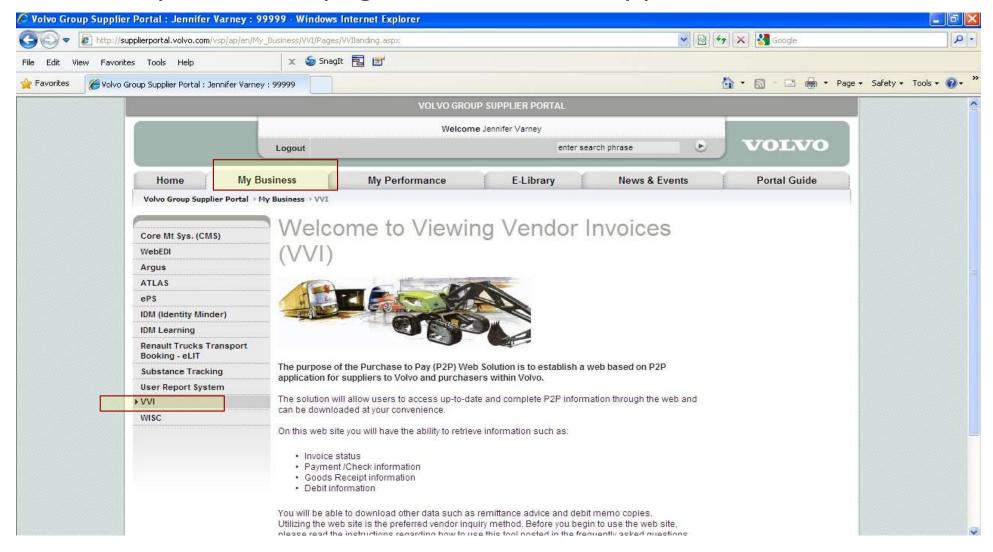


Volvo Group

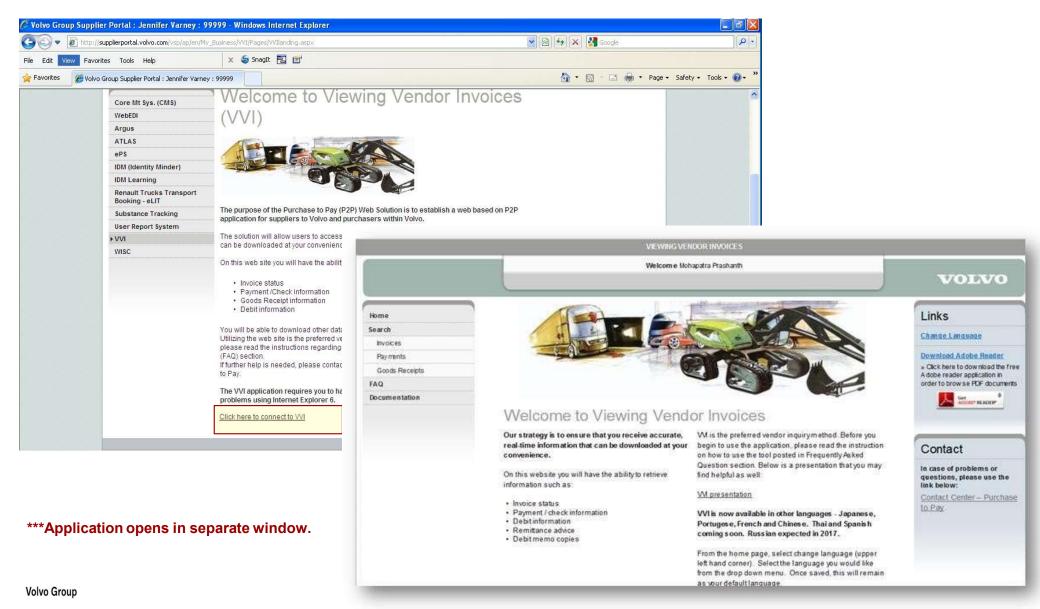
Click on the square icon marked VVI to access the tool



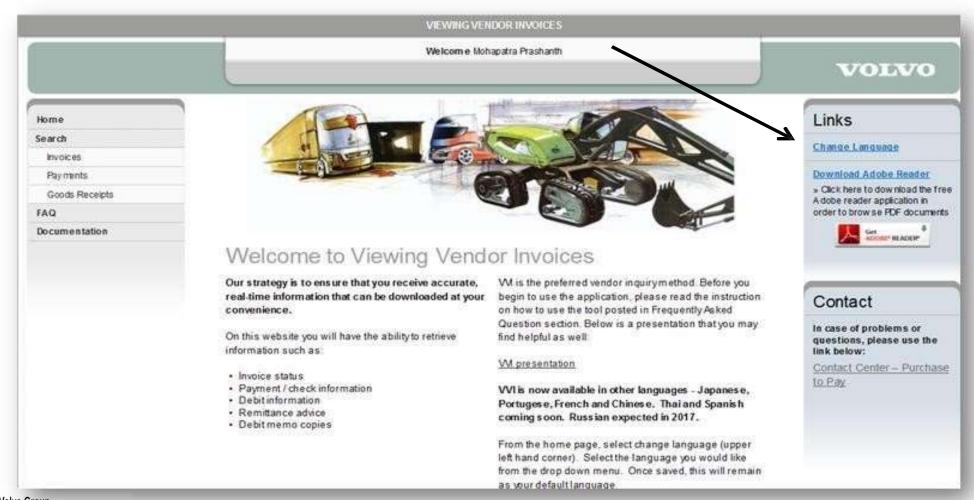
Go to "My Business" page and select VVI application:



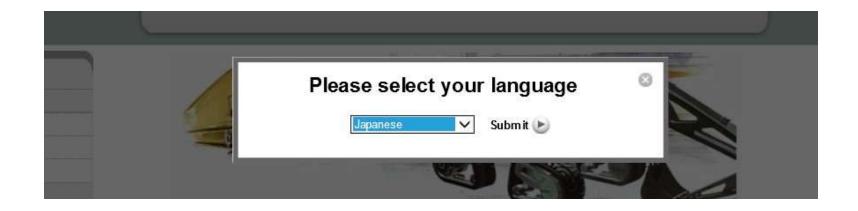
Login to VVI Application:



This is the home page for VVI. This page will change to provide you information as needed. The default language is English. You may change it to another language by clicking here.



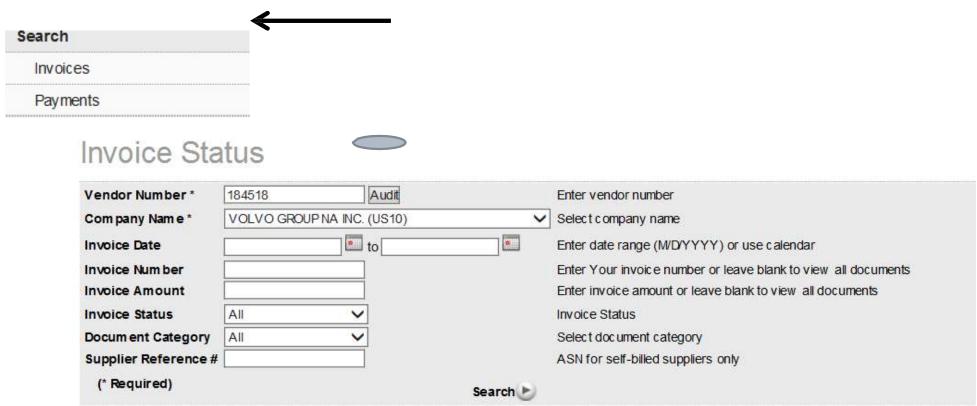
Volvo Group Headquarters



Select the language you would like and click on submit. Whatever language you choose, it will stay that way until you change it again.

We currently have Chinese, French, Japanese, Portuguese, Spanish, Thai, and German.

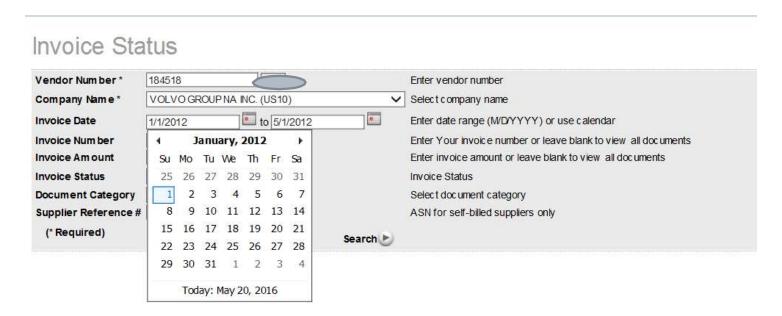
Invoices Status



- Select Invoices on the left hand side of the home page.
- Enter your supplier number (Parma number) and select the appropriate Volvo company code from the drop down list, click search. These are the only fields required to do a search.

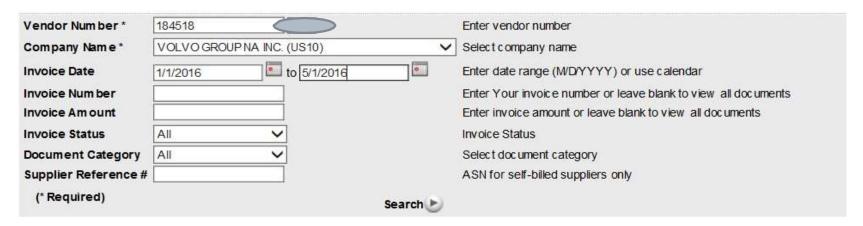
Note: Volvo companies appear in alphabetical order by company name. The other selections are optional. The system defaults to the past 12 months if nothing else is selected for invoice date.

Use the calendar icons to select a date range



Note - The information you can view varies from company to company. Newer company codes may only show current year while others that have been on our SAP system can show up to 3 years of invoice history.

Invoice Status



Search Tips:

• To search for a specific invoice, enter the invoice number. You may use a wildcard (*) which will show all invoices starting with a number. This is helpful since we may have registered the invoice differently than you show in your AR ledger.

EX: 1234* will show all invoices that begin with 1234.

- You can also search by invoice amount
- Supplier reference number is the shipment ID or ASN that was sent with the shipment. This option is only used for self-billed suppliers. Currently only Japan, Germany (VCE), Sweden (VCE) and US have self-billing.



For all statuses, it is possible to use a specific date range or leave the date range blank. If the date range is blank, you will see invoices with the selected status from the past 12 months.

- Paid –This will only show invoices that are paid
- Free for Payment These invoices are posted on your account. They will be paid according to their due date. Volvo payments are normally done with a Thursday value date. Invoices due on Fridays or the weekend will pay the following Thursday.
- **Blocked** –These invoices are blocked for either price or quantity issues. If you see a magnifying glass icon next to the invoice number, you can receive more information. Clicking on the magnifying glass will lead you to the details of the invoice including the blocking reason(s). P = price and Q = quantity. Please contact your buyer for pricing issues.
 - Note: If the invoice is blocked and overdue (see Estimated Due Date) contact your appropriate Volvo representative to solve this issue.
- Waiting for Approval These invoices are still being approved and will not pay out until this process is complete.

 Note: For some manually handled invoices the "Waiting for Approval" status is a standard procedure before they are released for payment. If the invoice is not overdue yet (see Estimated Due Date) then there is no need for you to take any action.

Volvo Group

- In Process Normally these invoices are waiting for the goods to arrive. Once the shipment is received, these invoices should automatically change to free for payment.
 - Note: If the invoice is overdue (see Estimated Due Date) contact your appropriate Volvo representative to solve this issue.
- Unpaid this shows all unpaid statuses at once: free for payment, blocked, waiting for approval and in process
- All includes all the categories described above. This status is set as default.

Below is the default option for document category.

- Invoice this selection will only show invoices and not the other categories
- **Self-Billing Document** only used in Japan and US at this time, this selection will only show self-billed invoices
- AR-Billing Document only used in Japan at this time, this selection will only show AR-Billing documents
- Revaluation Document only used in Japan at this time, this selection will only show revaluation documents

Invoice Status

Adecco USA, Inc. Vendor Number: 184518 Vendor Name: Company Code: Company Name: VOLVO GROUP NA. INC. Invoices I Page size: 10 ✓ Invoice Date Payment. Payment Date **Estimated Due** Docum ent Document Invoice Number Invoice Amount Currency Invoice Status (M/D/YYYY) Num ber (M/D/YYYY) Date Category Num ber 8/31/2016 68068537 19.522.68 Free for Payment Invoice 5/1/2016 USD 6300067679 140299527 5/1/2016 8/31/2016 6300066993 1,167.66 Free for Payment USD Invoice 140299136 870.80 USD Free for Payment 8/31/2016 5/1/2016 Invoice 6300066997

- Once you have made your selections and clicked on the search button, the invoices will appear.
- If you click on the red and white PDF icon, the image of the invoice will open in a separate window. You can also view deductions this way.
- All of the information on the screen can be exported to excel by clicking on the green XLS icon.
- To see the invoice details, click the magnifying glass.
- Note: The magnifying glass may not appear for all company codes.

Payment status



Payments



Select payments on the left hand side of the home page.

Enter your supplier number and select the appropriate Volvo company code (same as in invoice search).

Payments



Payments



You can look at each payment individually by clicking on the magnifying glass. It is possible to download your remittance advice into excel by clicking on the green excel icon.

Remittance Advice

Vendor Number: 184518 Vendor Name: Adecco USA, Inc. Payment Amount: 1,230.86

Payment Number: Payment Date: 4/25/2013 Currency: USD

Payment Method: Payment

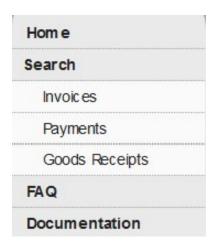
Invoices

	Invoice Number	Invoice Date	Baseline Date	Docum ent Category	Docum ent Num ber	Invoice Amount	
Q	114200893	12/23/2012	12/23/2012	Invoice	6300041034	576.55	
Q	114313329	12/30/2012	12/30/2012	Invoice	6300042620	141.92	
Q	105573073	8/21/2011	8/21/2011	Invoice	6300045359	589.39	
B	115760750	3/24/2013	4/18/2013	Invoice	6300059895	-77.00	

Here are the payment details which can also be exported into excel.

If you wish to see the invoice line detail, you can click on the **magnifying glass** again to view them. This is the same information that can be viewed in the invoice search.

Miscellaneous Information:





- FAQ (frequently asked questions)
- documentation for help using the website.

Note:

- You must have one user ID and password per supplier number.
- If a new Volvo company is added to the tool, you will automatically have access to it as long as you have a user ID/password and you are doing business with the new location.
- This system is read only. You cannot send us information through this tool.
- The tool is normally available 24 hrs/7days a week. Normal down time for system changes will be announced on the home page a few weeks in advance.
- If you have problems using this tool or you need access, please call the P2P contact center (see VVI home page for details).
- Anything underlined in blue can be clicked on for additional information.

Need access to VVI?

 Suppliers can request access through the Contact Center or from their local Accounting Services team. If you are not sure which team to contact, please copy the link below to reach the Contact Center home page.

https://www.volvogroup.com/en/suppliers/useful-links-and-documents/purchase-to-pay.html

- Then select the country for the Volvo business you support. The contact information for that country will appear. You must provide us your supplier number(s) and an email address so your username/password information can be sent to you.
- Employees can request access through **FAROS**. Please use: Business applications and search for VVI. Once your manager approves, your access will be given. You will use your Windows username and password. Employees are given access to all of VVI, not just their company code